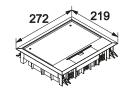




Service unit VE09

Properties:

- For up to 9 installation devices in 3 device casings GTVR300, GBVR300, GTVD200
- Device casings can be lowered in increments down to 18 mm
 Including cable holder
- Outer dimensions: 219 x 272 mm
- Installation dimensions: 200 x 253 mm



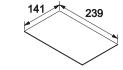
Designation	PU	Order no.
Service unit E09 f 5mm flooring eg	6	VE09057011
Service unit E09 f 5mm flooring ts	6	VE09059005
Service unit E09 f 12mm flooring eg	5	VE09127011
Service unit E09 f 12mm flooring ts	5	VE09129005

VEDEE09P1

Cover inlay for service unit VE09

- Cover inlay made of cardboard to serve as spacer between cover and flooring
- Dimensions: 141.3 x 239 mm
- Material thickness: 1 mm P1

2 mm - P2



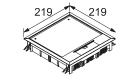
Designation	PU	Order no.
Cover inlay made of cardboard for VE09 1mm	300	VEDEE09P1
Cover inlay made of cardboard for VE09 2mm	300	VEDEE09P2



Service unit VQ06

Properties:

- For up to 6 installation devices in
 - 2 device casings GTVR300, GBVR300, GTVD200
- Device casings can be lowered in increments down to 18 mm
 Including cable holder
- Outer dimensions: 219 x 219 mm
- Installation dimensions: 200 x 200 mm



Designation	PU	Order no.
Service unit Q06 f 5mm flooring eg	7	VQ06057011
Service unit Q06 f 5mm flooring ts	7	VQ06059005
Service unit Q06 f 12mm flooring eg	6	VQ06127011
Service unit Q06 f 12mm flooring ts	6	VQ06129005



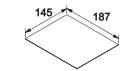
VEDEQ06P1

Cover inlay for service unit VQ06

Properties:

- Cover inlay made of cardboard to serve as spacer between cover and flooring
- Dimensions: 145.3 x 187 mm
- Material thickness: 1 mm P1

2 mm - P2



Designation	PU	Order no.
Cover inlay made of cardboard for VQ06 1mm	300	VEDEQ06P1
Cover inlay made of cardboard for VQ06 2mm	300	VEDEQ06P2